

Building a portfolio of well-managed, high cash-flowing nightclubs and restaurants

Forward-Looking Statements

This presentation contains forward-looking statements within the meaning of the Private Securities Litigation Reform Act of 1995. These statements include, among other things, statements regarding plans, objectives, goals, strategies, future events or performance and underlying assumptions and other statements, which are other than statements of historical facts. Forward-looking statements generally can be identified by words such as "anticipates," "believes," "estimates," "intends," "predicts," "projects," "will be," "will continue," "will likely result," and similar expressions.

These forward-looking statements are based on current expectations and assumptions that are subject to risks and uncertainties, which could cause our actual results to differ materially from those reflected in the forward-looking statements. Factors that could cause or contribute to such differences include, but are not limited to, those discussed in this presentation and those discussed in other documents we file with the Securities and Exchange Commission ("SEC").

This presentation may contain forward-looking statements that involve a number of risks and uncertainties that could cause the company's actual results to differ materially from those indicated in this press release, including, but not limited to, the risks and uncertainties associated with (i) operating and managing an adult entertainment or restaurant business, (ii) the business climates in cities where we operate, (iii) the success or lack thereof in launching and building our businesses, (iv) cyber security, (v) conditions relevant to real estate transactions, (vi) the impact of the COVID-19 pandemic, and (vii) numerous other factors such as laws governing the operation of adult entertainment or restaurant businesses, competition and dependence on key personnel.

For more detailed discussion of such factors and certain risks and uncertainties, see RCI's annual report on Form 10-K for the year ended September 30, 2022, as well as its other filings with the U.S. Securities and Exchange Commission. The company has no obligation to update or revise the forward-looking statements to reflect the occurrence of future events or circumstances.

The novel coronavirus (COVID-19) pandemic has disrupted and may continue to disrupt our business, which has and could continue to materially affect our operations, financial condition, and results of operations for an extended period of time.

As used herein, the "Company," "we," "our," and similar terms include RCI Hospitality Holdings, Inc. (RCIHH) and its subsidiaries, unless the context indicates otherwise.

Trademarks

Except as otherwise indicated, all trademarks, service marks, logos, and trade names in this presentation are property of RCI Hospitality Holdings, Inc., its subsidiaries or affiliates.



Non-GAAP Financial Measures

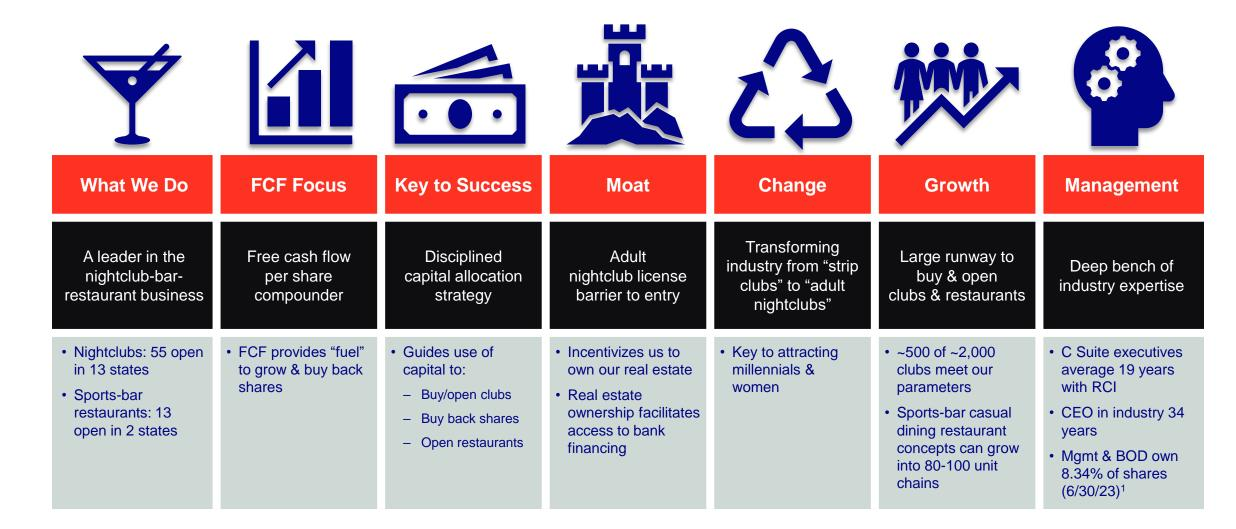
In addition to our financial information presented in accordance with GAAP, management uses certain non-GAAP financial measures, within the meaning of the SEC Regulation G, to clarify and enhance understanding of past performance and prospects for the future. Generally, a non-GAAP financial measure is a numerical measure of a company's operating performance, financial position or cash flows that excludes or includes amounts that are included in or excluded from the most directly comparable measure calculated and presented in accordance with GAAP. We monitor non-GAAP financial measures because it describes the operating performance of the Company and helps management and investors gauge our ability to generate cash flow, excluding (or including) some items that management believes are not representative of the ongoing business operations of the Company, but are included in (or excluded from) the most directly comparable measures calculated and presented in accordance with GAAP. Relative to each of the non-GAAP financial measures, we further set forth our rationale as follows:

- Non-GAAP Operating Income and Non-GAAP Operating Margin. We calculate non-GAAP operating income and non-GAAP operating margin by excluding the following items from income from operations and operating margin: (a) amortization of intangibles, (b) impairment of assets, (c) gains or losses on sale of businesses and assets, (d) gains or losses on insurance, (e) settlement of lawsuits, and (f) stock-based compensation. We believe that excluding these items assists investors in evaluating period-over-period changes in our operating income and operating margin without the impact of items that are not a result of our day-to-day business and operations.
- Non-GAAP Net Income and Non-GAAP Net Income per Diluted Share. We calculate non-GAAP net income and non-GAAP net income per diluted share by excluding or including certain items to net income attributable to RCIHH common stockholders and diluted earnings per share. Adjustment items are: (a) amortization of intangibles, (b) impairment of assets, (c) gains or losses on sale of businesses and assets, (d) gains or losses on insurance, (e) unrealized gains or losses on equity securities, (f) settlement of lawsuits, (g) gain on debt extinguishment, (h) stock-based compensation, and (i) the income tax effect of the above-described adjustments. Included in the income tax effect of the above adjustments is the net effect of the non-GAAP provision for income taxes, calculated at 21.6% and 21.6% effective tax rate of the pre-tax non-GAAP income before taxes for the nine months ended June 30, 2023 and 2022, respectively, and the GAAP income tax expense (benefit). We believe that excluding and including such items help management and investors better understand our operating activities.
- Adjusted EBITDA. We calculate adjusted EBITDA by excluding the following items from net income attributable to RCIHH common stockholders: (a) depreciation and amortization, (b) income tax expense (benefit), (c) net interest expense, (d) gains or losses on sale of businesses and assets, (e) gains or losses on insurance, (f) unrealized gains or losses on equity securities, (g) impairment of assets, (h) settlement of lawsuits, (i) gain on debt extinguishment, and (j) stock-based compensation. We believe that adjusting for such items helps management and investors better understand our operating activities. Adjusted EBITDA provides a core operational performance measurement that compares results without the need to adjust for federal, state and local taxes which have considerable variation between domestic jurisdictions. The results are, therefore, without consideration of financing alternatives of capital employed. We use adjusted EBITDA as one guideline to assess our unleveraged performance return on our investments. Adjusted EBITDA is also the target benchmark for our acquisitions of nightclubs.
- We also use certain non-GAAP cash flow measures such as free cash flow. Free cash flow is derived from net cash provided by operating activities less maintenance capital expenditures. We use free cash flow as the baseline for the implementation of our capital allocation strategy.

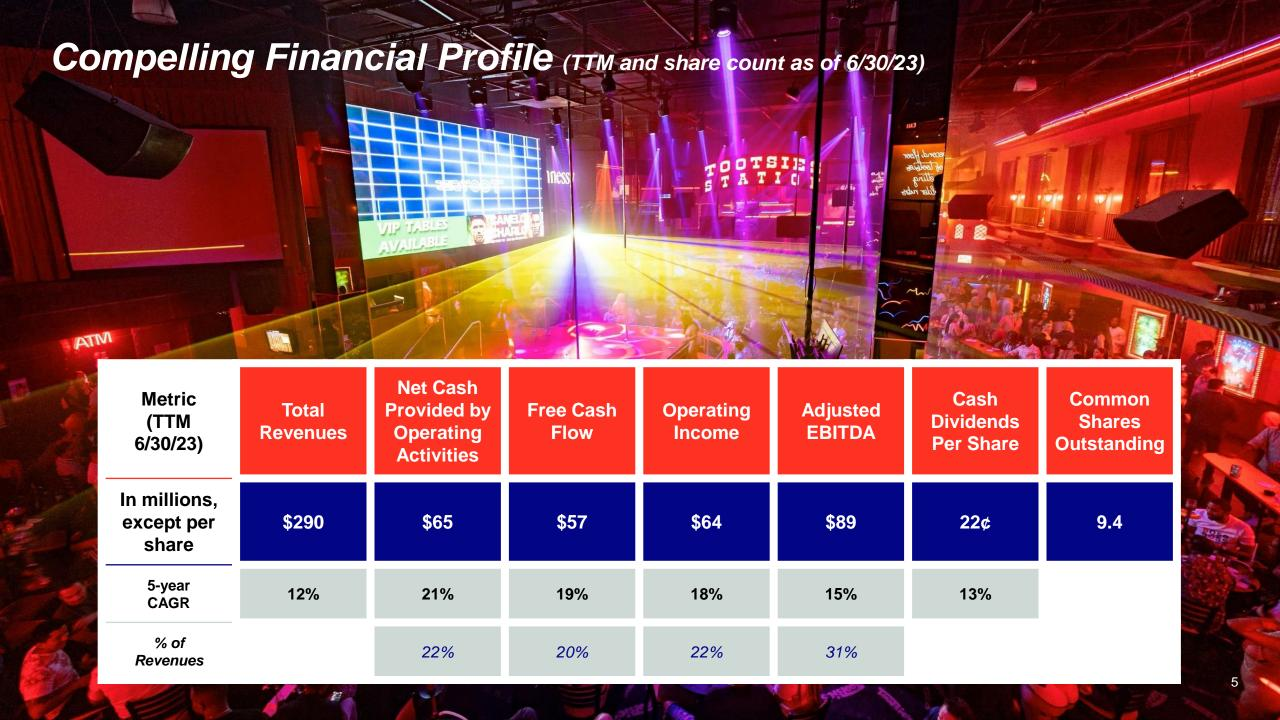
Our 3Q23 10-Q and our August 9, 2023 earnings news release and financial tables contain additional details and reconciliation of non-GAAP financial measures for the quarter ended June 30, 2023, and are posted on our website at www.rcihospitality.com and filed with the US Securities and Exchange Commission.



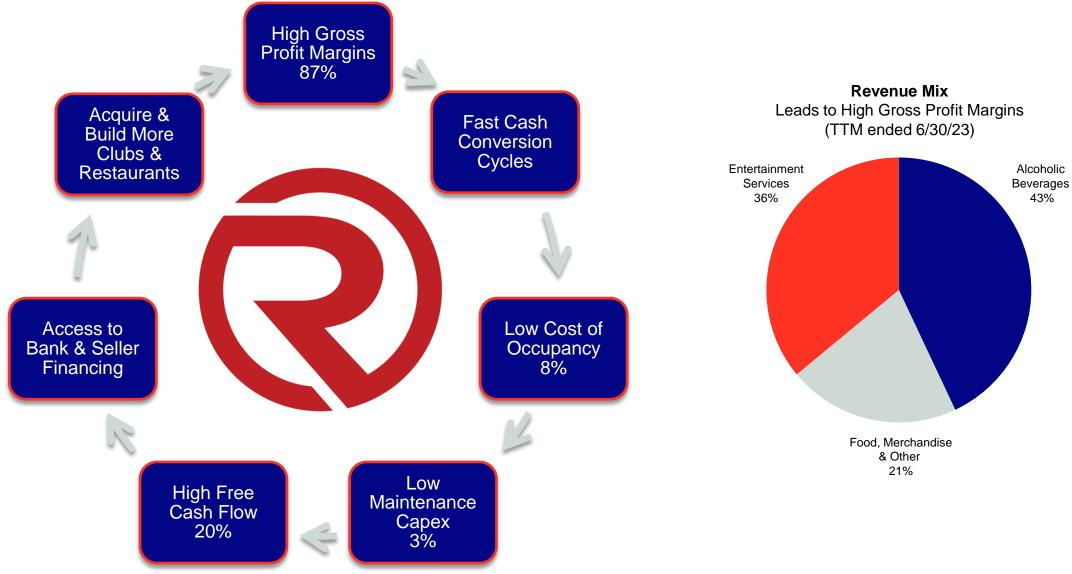
RCI at a Glance





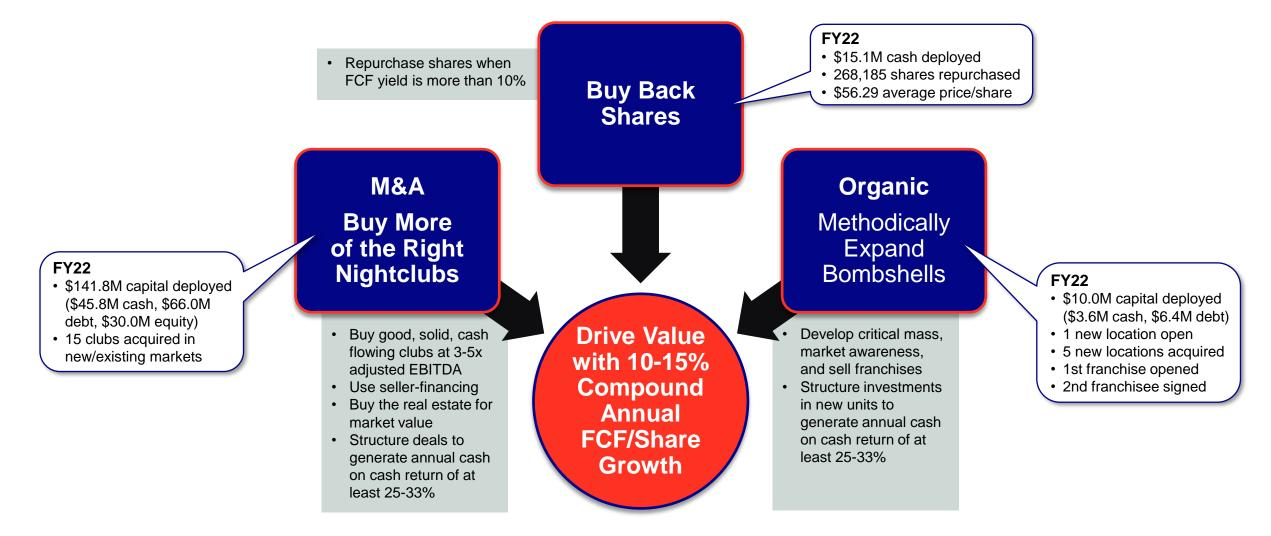


Growth Algorithm (as % of revenues TTM ended 6/30/23)





Capital Allocation Strategy Guides Our Growth¹





Strategic Share Buybacks & Issuance

Fiscal Year	Repurchased Shares	Average Price Per Share	Cumulative Shares Repurchased	Cumulative Average Price Per Share	Shares Used for Acquisitions	Value Per Share	Cumulative Shares Used for Acquisitions	Cumulative Value of Shares Used in Acquisitions
2015	225,280	\$10.19	225,280	\$10.19				
2016	747,081	\$9.79	972,361	\$9.88				
2017	89,685	\$12.25	1,062,046	\$10.08				
2018								
2019	128,040	\$22.66	1,190,086	\$11.43				
2020	516,102	\$18.38	1,706,188	\$13.53				
2021	74,659	\$24.03	1,780,847	\$13.97				
2021					500,000	\$60.00	500,000	\$60.00
2022	268,185	\$56.29	2,049,032	\$19.51				
2023 as of 8/9/23	11,940	\$68.92	2,060,972	\$19.80				
2023					200,000	\$80.00	700,000	\$65.71



Some of Our Top Brands



Elegant clubs with fine dining restaurants



High-energy "party" style adult nightclubs



High-energy adult nightclubs playing top hip hop music



World's largest adult nightclub with 74,000 square feet



All-American Rock/Country themed adult clubs



Lively BYOB clubs for blue collar patrons and the college crowd



High-end, high-energy "party" style adult nightclubs



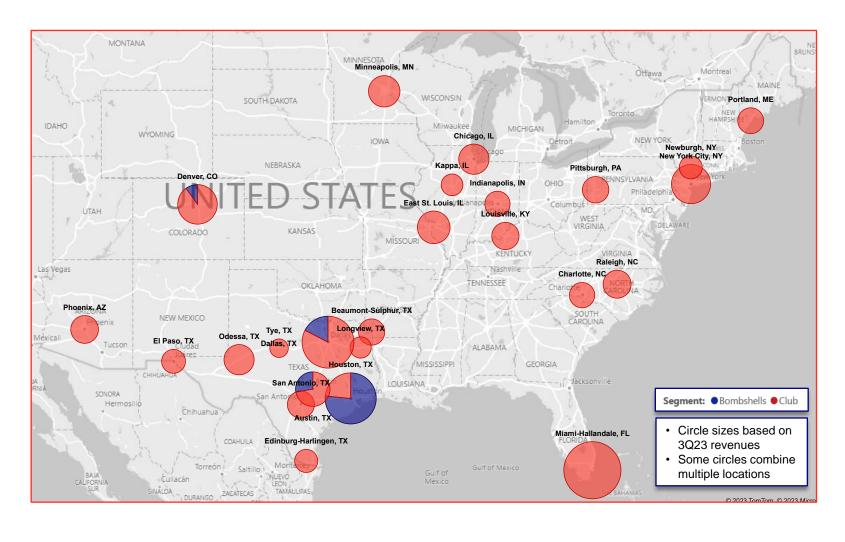
Military themed, sports bars-restaurants for a great time & food



Vibrant Latin Fusion themed adult clubs



Well-Positioned in Attractive Markets



Highly attractive US markets

 ~70% our locations in Top 25 Metropolitan Statistical Areas

Club acquisition and development expands footprint

- FY19-23: Acquired ~40% of our clubs
- Long-Term Target: Own 200 locations
- Long-term owners interested in selling
- We are the industry's acquirer of choice

Restaurant development and acquisition enhances growth

- FY13-21: developed 11 Bombshells locations
- FY23: Acquired Bombshells franchise and a food hall concept



Casinos Leverage Our Expertise

Concept

- Few casinos offer entertainment outside of Las Vegas and Atlantic City
- Leverages our clubs and restaurants expertise

Plan

- Develop locations in Central City, CO
- Rick's Cabaret Steakhouse & Casino (30K sq ft)
- Bombshells Sports Casino (20K sq ft)

US Market

- 44 states offer some form of casino gambling¹
- 36 states offer some form of sports betting²

Central City Market³

- 1 of 3 Colorado cities with legalized gambling
- +\$1B wagered on slots
- 6 casinos currently operating
- +\$81M in adjusted gross proceeds



- 1) Source: https://playtoday.co/blog/stats/what-states-have-casinos/
- Source: https://www.forbes.com/sites/willyakowicz/2023/01/09/where-is-sports-betting-legal-america-2022/
- Source: Colorado Department of Gaming, TTM ended June 2023 (https://sbg.colorado.gov/media/11476)

The Rick's Casino Opportunity¹

The Investment

- \$2.4M for building and real estate
- Approximately \$9.0M anticipated to finish the location
- Expect to feature 200 slot machines

Our Math

- Excluding casino, similar-sized RCI club generates \$8-\$10M annual revenue
- Central City slots average \$131/day, which could generate \$9.4M annual revenue (Black Hawk averages \$308/day)²
- Estimated \$18.4M in revenue @ 40% average club margin = \$7.4M operating profit
- The above excludes table or digital sports betting revenue



- Anticipate it takes 2 years to get to \$7.4M:
 - Year 1: \$3.7MYear 2: \$7.4M
- Projected cash on cash return of 97% (\$11.1M / \$11.4M)



Note: We have applied for but do not have a casino license from Colorado Division of Gaming



Subject to various timing risks and uncertainties, including without limitation obtaining a gaming license from the state of Colorado, of which there can be no assurance

4Q23-FY24 New & Planned Locations

Project	Location	Status			
Baby Dolls	Fort Worth, TX	Remodeling completed in June			
Reformatted Club	• Tye, TX	Reopened September 7			
New Club	• Fort Worth, TX	Remodeling in progressAnticipate opening in FY24			
Replacement Club	• Lubbock, TX	Anticipate opening in FY24			
Bombshells	Stafford, TX	Final stages of constructionAnticipate opening September 2023			
Bombshells	Rowlett, TXLubbock, TXDowntown Denver, CO	Anticipate opening in FY24			
Casinos	Central City, CO	 Anticipate opening in FY24 of two locations: Rick's Cabaret Steakhouse & Casino Bombshells Sports Casino 			



Contact Information

Corporate Office

10737 Cutten Road Houston, TX 77066 Phone: (281) 397-6730

Investor Relations

Gary Fishman Steven Anreder Phone: (212) 532-3232

IR Website

www.rcihospitality.com Nasdaq: RICK

